

Following a difficult 2023, the ACUMEN MPS is off to a good start this year, delivering positive relative performance. Towards the end of 2023 we repositioned the funds' core allocation towards a more neutral posture, whilst reducing the number of active positions in our satellite allocation to our highest conviction strategy, nuclear energy.

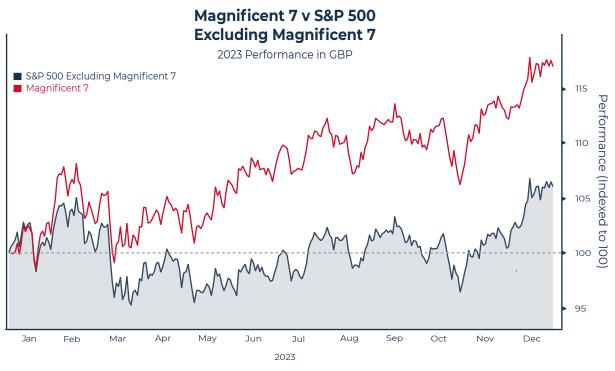
KEY THEMES

In a few short years we have seen a global pandemic, economic crises, historically high inflation, burdensome interest rates and wars around the planet, including in Ukraine and Gaza. 2023 was a year for the history books and we doubt 2024 will be any less eventful. Elections this year will determine the leadership of over 40% of the world's population, or 60% on a GDP weighted basis. Within that sweeping number, the range of countries is broad. The list includes the UK, where Labour are ahead in the polls, to many European countries including Austria and Belgium, following a decisive shift toward populist candidates in 2023, as happened in Italy, the Netherlands and Slovakia. This is also a theme in the US, which could see the return of Donald Trump who successfully survived two impeachment proceedings last year. Elections will also be held in Russia, where Putin will run unchallenged and Taiwan, whose sovereignty remains under ongoing threat from China. The range of outcomes are broad and too difficult to predict other than to say that with change comes risk but also potential opportunities. The same can be said for the global economic backdrop. We are yet to see the full impact from prior monetary tightening which will feed through to the real economy this year given the inherent lags from prior policy decisions. The impact from this will vary from region to region, complicated further by fiscal policy responses in the run up to, and following, the aforementioned elections. Whilst we don't know what the future holds, our role is to adapt to an ever-changing world and allocate capital to the best opportunities to ensure we deliver on your stated goals and ambitions. With that in mind, please find below our market outlook for 2024.

MARKET OUTLOOK

The 'Magnificent 7' have driven markets higher this year, but we remain mindful of the 'Forgotten 493'. The former references a famous movie from the 1960s, where a band of bothers come together to liberate a town on the western frontier from a robber baron and gold mining tycoon. At risk of spoiling the plot, the Magnificent 7 see off the bad guys, liberating the town. At the end of the movie, one of the town elders states the villagers had won and the 7 are "like the wind, blowing over the land and passing on". There were casualties along the way.

From a market perspective, the phrase refers to 7 high-flying stocks that were responsible for 95% of US equity market returns last year, namely: Apple, Microsoft, Google parent Alphabet, Amazon, Nvidia, Meta (formerly Facebook) and Tesla. Like the gunslinger heroes of the movie, these are the stocks that came to the rescue. Strip out these names and the remainder of the US equity market delivered comparatively lacklustre returns.



Source: Bloomberg, Titan Asset Management, Titan Investment Solutions

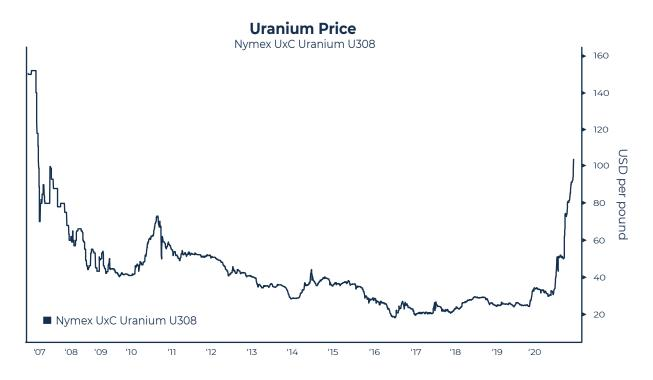
The 'Magnificent 7' outpaced the 'Forgotten 493' last year.

The 'Forgotten 493' makes reference to the rest of the US equity market. 493 is 7 less than the S&P '500'. It helps explain a simple premise, that equity market performance should broaden this year. Like the movie, we expect the 7 band of brothers, to disband (likely into lower numbered catchphrases) allowing many unloved and maligned stocks to outperform and catch-up as we progress through the year. This rationale is predicated on attractive valuations and the growing probability that the US economy will avoid recession, which many economists forecast throughout 2022 and 2023.

We are focused on the US, and high-quality companies within the Forgotten 493, given attractive relative valuations and, at a regional level, the upbeat economic outlook versus the UK or Europe where weakening data and economic headwinds pose ongoing challenges. Elsewhere, we continue to like Japanese equities given positive structural reforms in the country which are now showing signs of fruition.



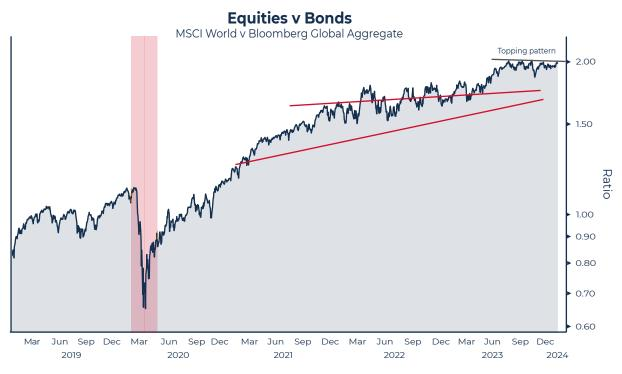
Sticking with equities, our greatest conviction this year, from a megatrends or thematic investment perspective, is nuclear energy. We see significant upside in this differentiated sector given the meaningful pivot we have seen, in recent months, towards nuclear as a pragmatic way to solve the worlds growing energy requirements whilst striving to achieve net zero carbon aspirations. Huge government-backed demand, recently agreed at COP28 (the United Nations Climate Change Conference) will continue to eclipse supply of the raw commodity, uranium, required to run nuclear reactors. This will drive prices for the commodity, and companies operating in this space, meaningfully higher through 2024 and beyond. Given this entails underlying exposure to commodities (uranium), and our high conviction to the strategy, we have little exposure to this asset class elsewhere within our alternatives allocation. This position also comprises the majority of our emerging market equity exposure where we retain a neutral allocation, given our ongoing concerns over the Chinese economy which makes up 30% of the emerging market equity index.



Source: Bloomberg, Titan Asset Management, Titan Investment Solutions

The price of uranium, a key ingredient used to run nuclear reactors, has delivered attractive returns over the last few years. We think this will continue reaching the prior highs of around 200 US dollars a pound on an inflation adjusted basis.

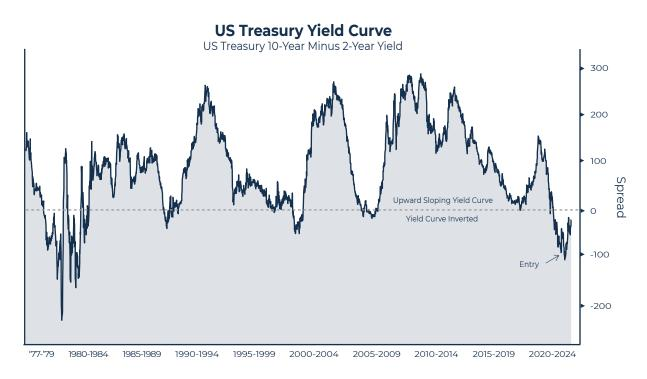
Another key theme for 2024 is fixed income. For many of the last few years, fixed income has underperformed equities and failed to provide required diversification benefits when used within a multi-asset portfolio. But we think that could be set to change this year as inflation, and inflation uncertainty, continues to fall and many regions, primarily outside the US, continue to grapple with economic headwinds given the lagged impact from one of the fastest rate hiking cycles of the last few decades. We have been underweight duration (invested in short maturity bonds) throughout 2023, which worked well running into the fourth quarter before markets started to price in peak interest rates, and aggressive rate cuts alongside a dovish shift in central bank communication. We started extending duration towards the end of 2023, primarily via UK and European government bonds, given our outlook for these regions. We remain underweight Japanese bonds given the eventual exit from negative interest rate policy later this year.



Source: Bloomberg, Titan Asset Management, Titan Investment Solutions

The blue line shows the relative performance of equities versus bonds. When the white line rises equities are outperforming bonds and vice-versa. Following strong outperformance since the Covid pandemic, global equities have now stalled versus a broad basket of investment grade bonds, setting the stage for a fixed income come-back later this year.

With yields at attractive levels, and the potential for lower rates providing an additional tailwind via increased bond prices (yields move inversely to prices), we think now is the time to gradually increase exposure to this asset class. We particularly like high quality corporate credit given historically attractive valuations. In the US we like the yield curve steepener trade. The curve has been inverted for several years now (short-dated bond yields higher than long-dated yields) and we see a reversal towards a normalised curve structure (short-dated yields lower than long-dated yields) as recessionary risks recede and monetary policy continues to normalise.



Source: Bloomberg, Titan Asset Management, Titan Investment Solutions

We think the US yield curve will continue to steepen over the coming year, delivering positive relative performance across our fixed income exposure.

Finally, looking at currencies, we continue to like the US dollar given the relative economic backdrop and interest rate differentials which should continue to support the currency, despite longer-term concerns around the elevated US deficit which recently topped half a trillion dollars. As such we remain unhedged across our US equity exposure. We continue to hedge our see-through euro and Japanese yen currency exposure.

ASSET ALLOCATION

Please find below a table showing our asset allocation outlook for the coming year. We update this table on a quarterly basis to show our latest thinking and any changes versus the prior quarter.

Following our last report, we have made a number of changes to our asset allocation outlook:

- Increased preference for high-quality high yield bonds
- Reduced preference for emerging market bonds from overweight to neutral
- Increased outlook for commodities from neutral to overweight, although this is specific to uranium
- Increased preference for ESG strategies given attractive valuations and upside potential in the clean energy space, specifically via nuclear energy
- As a deeply unloved asset class, and our contrarian contender for 2024, we have increased our outlook for REITs from underweight to neutral given attractive relative valuations and the prospect for lower yields (although this outlook is conditional on specific regional and sub-sector exposure)

		Less attractive	More attractive
CASH	GBP		•
FIXED INCOME	GLOBAL GOVERNMENT BONDS		
	GLOBAL INFLATION-LINKED BONDS	I ↓	
	GLOBAL INV GRADE BONDS		• • • • • • • • • • • • • • • • • • •
	GLOBAL HIGH YIELD BONDS		• • · · · · · · · · · · · · · · · · · ·
	EMERGING MKT BONDS		
	DURATION RISK		• • • • • • • • • • • • • • • • • • •
EQUITY	US		• • • • • • • • • • • • • • • • • • •
	UK		
	EUROPE		
	JAPAN		• • • • • • • • • • • • • • • • • • •
	ASIA PACIFIC EX JAPAN		
	EMERGING MARKETS		
STYLE / THEME	GROWTH / VALUE		
	DIVIDEND	↓	
	ESG		
PHYSICALS	COMMODITIES		• • • • • • • • • • • • • • • • • • •
	PROPERTY EQUITIES		
CURRENCY (VS. GBP)	US DOLLAR		
	EURO		
	JAPANESE YEN		
	SWISS FRANC		• • • • • • • • • • • • • • • • • • •
	CANADIAN DOLLAR		• • • • • • • • • • • • • • • • • • •
	AUSTRALIAN DOLLAR		

• Preference for unhedged US dollar equity exposure for GBP denominated clients





Tavistock Asset Management is authorised and regulated by the Financial Conduct Authority with FRN 955719. Tavistock Asset Management Limited is a wholly owned subsidiary of Tavistock Investments Plc. This communication is published and provided for informational purposes only. The information contained within constitutes the author's own opinions. Tavistock Asset Management do not provide financial advice. None of the information contained in this communication constitutes a recommendation that any particular investment strategy is suitable for any specific person.

Registered address Tavistock Asset Management, 1 Queen's Square, Ascot Business Park, Lyndhurst Road, Ascot, Berkshire, SL5 9FE.